ISSN 2063-5346



AN ANALYSIS OF THE IMPACT OF EMOTIONAL INTELLIGENCE ON EMPLOYEE'S PERFORMANCE IN AN ORGANIZATION

Dr. VIJAYKULKARNI

Ph.D Research Scholar, Humanities and Social Sciences, IIT Bombay

Article History: Received: 01.02.2023 Revised: 07.03.2023 Accepted: 10.04.2023

Abstract

This study is embraced to comprehend the presentation of Employees in instructive organizations of Pune, Maharashtra, the review centers around understanding the capacity to appreciate people on a profound level of the administrators and representatives and its connect to their exhibition level at work. This research to date has inspected how the ability to understand people on a profound level impact administrator worker execution in associations settings. Data (N=200) for this study were gathered through surveys that members were administrators and workers of instructive organizations of Maharashtra Building on top of the capacity to understand people on a deeper level hypothesis, this paper investigates how the ability to appreciate individuals at their core chief and representative are impacted by execution.. The ability to identify our own and others' feelings, as well as cope well with feelings in us, is a fundamental contributor to representatives' exhibition and authoritative duty. Because most roles entail the ability to deal with sentiments, the ability to appreciate people on a deeper level is important for anticipating authoritative duty and representatives' work execution. The review's goal is to investigate the impact of a deep understanding of people on authoritative responsibility and representative performance in the assembly industry. For the review, an expressive plan was adopted. A total of 206 surveys were distributed indiscriminately to respondents, with 120 being returned and examined. The material gathered was broken down using relapse examination. EI of directors and hierarchical responsibility were not always clearly linked. As a result, it is recommended that organisations require new representatives to participate in an authoritative socialization programme that includes a capacity to understand anyone on a deeper level test to assess - the workers to compensate for the lack of involvement of new representatives, which will help them expand their exhibition.

Keywords: Emotional Intelligence, Employee's Performance, Organization.

Introduction

Emotional Intelligence (EI) is one of the most often discussed topics in respectable research. EI has been used to predict a variety of positive authoritative outcomes, including work execution, work fulfilment, hierarchical citizenship behaviour, and hierarchical responsibility. Understanding people at their core entails dealing with feelings so they can be expressed effectively, allowing people to work together toward common goals in a productive and straightforward environment. The representatives will follow the chief quality sentiments. As a result, if the director is optimistic,

confident, imaginative, adaptive, openminded, submissive, and merciful, the workers will most likely mirror these feelings.

Organizations are facing a variety of new changes and challenges as the market economy rapidly advances. The extension and complexity of hierarchical errands, as well as the aspects and vulnerabilities of the business climate, lead firms to rely on inside representatives to improve performance and adapt to the changing market climate

Hoch child was the first to promote close to home work (1983). He defined profound work as a type of job in which people are compensated for their freely expressed articulations and activities, which are laid out by the management of their own feelings and feelings. Salove and Mayer were the first to offer the ability to appreciate others on a deeper level (1990). The ability to understand people on a deeper level and profound work have been widely used in administration, research, and other fields since their introduction, and they are linked to the connection between the ability to appreciate people on a deeper level, close to home work, and job execution. Conversations are also beginning to pick up. Many exploration researchers have discovered representative's IQ has no bearing on their presentation. In reality, representatives' ability to deeply respect someone has an impact on work performance. Several researchers have conducted experimental research and examination on representatives from top executives numerous businesses, with mixed results. Nonetheless, most studies' findings suggest that the ability to understand somebody on a deep level influences professional performance.

Human execution is defined by the activities undertaken to achieve a goal in accordance with a set of rules. This could

include all no observable mental handling processes (e.g., critical thinking, independent directing, programme structuring, and pondering) (Bailey and Robert, 2003). Feeling is a powerful mental activity that has a major impact on behavior and execution (Brown et al., 1997).

Literature review

The concept of the ability to deeply appreciate others dates back to early research in the 1920s (Bar-on and Parker, 2000). Researchers began to methodically contemplate the idea of the capacity to appreciate individuals on a deeper level in the mid-1980s. Surprisingly, Gardner's (1983) conceptualization of intrapersonal knowledge and relational insight, as well as Steiner's (1984) work on close to home proficiency, were the building stones for what Salvoes and Mayer (1989-1990) dubbed the capacity to comprehend others deeply. In light of previous research, Bar-on (2000) defined the ability to deeply comprehend others as a mental insight characterized by a variety of close-to-home, individual, and societal talents and abilities that influence a person's ability to truly adjust to ecological demands and tensions.

Goleman (1995) defined the ability to understand people on a deeper level as "capabilities such as the ability to propel oneself and persevere despite dissatisfactions; to control drive and postpone satisfaction; to direct one's states mind and keep trouble overwhelming the capacity to think; and to underline and trust." Goleman defined the capacity to appreciate someone at their core in 1998 as "the limit with respect to sorting out our own sentiments and those of others, for spurring ourselves, and for dealing with feeling fantastic in ourselves and in our connections" (Goleman, 1998). He used EI as a concept in the workplace.

1. Emotional Intelligence and Job Performance

The ability to really comprehend anybody is one of the most fundamental qualities of an individual, and close to home work is the presentation of this ability (Mastracci& Hsieh, 2016). Representatives in the help industry, like manual labourers, require the ability to appreciate people at their core in order to work (Mastracci et. al., 2010). Workers with a high ability to understand people on a deeper level can deal with their own feelings and see the feelings of others, as well as uplifting themselves to show positive feelings and reducing the expression of negative feelings by controlling and dealing with their feelings (Brotheridge, Céleste, and M., 2002). Kidwell et al. (2011) focused on the land business and protection industry's sales force, finding that the ability to understand people on a deeper level is fundamentally linked to deal execution. Representatives with a great ability to understand people on a deep level earn more money but are also better at keeping clients. Furthermore, the capacity to really understand humans will affect client direction and manage the relationship between client direction and execution. Simultaneously, it is highlighted that the ability to appreciate people on a deeper level has a distinct impact on salespeople numerous in situations, particularly in the real estate industry, where understanding and dealing with feelings is critical. The academic world, for the most part, recognizes the good impact of the ability to deeply respect individuals on deal execution.

The concept of deep work is closely linked to the monetary transformation of Western nations, the growth of the assistance industry, and the rise of the people-centered management concept. Western researchers have begun to focus their research on the close-to-home perspective of administrative professionals *Eur. Chem. Bull.* 2023,12(Special Issue 6),456-471

on this foundation. In 1993, Ashporth and Humphrey concluded that dealing with representatives' personal articulations according to approved procedures can result in increased iob efficiency and administration quality, as well as increased sales and continued business. academics agree that deep work is inextricably linked to work execution.

2. The Mediating Role of Emotional labor

Many studies have discovered that the ability to comprehend people at their has an impact on execution. Simultaneously, it has a substantial impact execution. Several studies demonstrated that particular variables can influence or meddle with the impact of the ability to really comprehend people on worker execution. Tsai et al. (2007) discovered that relational correspondence and self-viability serve as mediators in the ability to comprehend individuals on a deeper level and the execution occupations. According to Qiong et al. (2008),workers' perceptions of the authority subordinate trade relationship have an impact on the middle person job's ability to comprehend persons on a deeper level and representational execution. According to the asset safeguarding hypothesis, when people operate according to authoritative standards, their own assets will be protected. This threat of being undermined might be considered as a form of job pressure. Continuous asset utilization will eventually lead to occupation fatigue and a reduction in task execution when employees focus intensively on their profession. When close to home work labourers conduct important tasks, they should always demonstrate appropriate emotions when interacting with clients. The easier it is to deliver burnout behaviour, the higher the amount of near to home work. Inside assets, such as the ability to appreciate someone at their core, are

458

currently anticipated to regulate manage one's own personal insight in order to reduce asset utilisation and improve task execution. Representatives with a high capacity to appreciate individuals on a deeper level are more reasonable for highclose to home work, according to Regulation and Wong (2000). They can finish their work more successfully and achieve fantastic execution when compared to and upgrading work or giving capacity to comprehend individuals on a profound level preparation. Cano et al. (2009) conducted a study of first-line administration staff and discovered that representatives with a high ability to appreciate individuals on a deeper level can perform better close to home ways of behaving through the effect on profound work, resulting in lower work pressure and prompting work execution. Improvement. As a result, the following theories are presented:

3. The Moderating Role of Perceived organizational support

According to the asset conservation hypothesis, a lack of assets in representative job done near to home will increase anxiety. The solitary needs to offer assets to alleviate the tension. Individuals can claim the contributed assets or other assets that can be used in a hierarchical environment. The association's asset could be the feeling of authoritative assistance. Because of the aid, understanding, and attestation of their capacity from partners and pioneers, workers will have a series of positive profound interactions.

Hierarchical assistance, as a valuable asset valued by representatives, can mitigate the asset loss caused by workers' close-to-home job. When the share of workers who provide authoritative assistance is high, representatives will strive to gain more resources by guiding the use of incorporated feelings and sentiments,

resulting in a greater use of profound action. When representatives' hierarchical help is low, employees can't acquire help from outside assets, resulting in a deficiency of their close-by assets, and they'll usually resort to surface play to make up for the shortfall. Representatives will consume under the stress ofwork assets requirements, according to the asset protecting theory. The tension felt by workers will be reduced, and they will be able to strive to achieve hierarchical aims if the mediation of authoritative support meets representatives' social and emotional needs while also improving the profound and scholastic assets consumed by workers. Between the ability to comprehend persons on a deeper level and close to home work, the sensation of authoritative help serves as a bridge. The following theory is introduced in this manner:

• Emotional Intelligence

The ability to perceive and control one's own thoughts and feelings was implied by the close to home knowledge. Informative enthusiasm is regarded as a pleasant understanding. It is entwined with looking at one's own enthusiastic limit, themselves, isolating among and coordinating one's own thinking conduct. People with a high level of Emotional Intelligence actually attain their goals, therefore energetic knowledge is very important these days. When dealing with exciting material, it is critical that people manage their emotions appropriately so that their objectives are met.

In today's environment, a labourer anticipates a large job where he wants to use his emotional intelligence to control the situation, work effectively, resolve disagreements, and improve execution. It has been demonstrated that 90% of the top performers in the organisation have a higher level of emotional information, and that 58 percent of energetic understanding is

required for the entire execution of the work. It has been observed that the affiliation's unequalled specialists with a high level of active information continue to earn higher annual returns from the affiliation than low-level performers within a similar affiliation. In contrast to the Intelligence Quotient, Emotional Intelligence has been shown to be more important than IQ in many situations.



Figure: 1. Emotional Intelligence.

Emotional intelligence is constituted of following aspects:

- Self-Awareness
- Self-Management
- Social-Awareness
- Social-Management
- 1. Self-awareness: Mindfulness refers to the ability to recognize and understand our own feelings, as well as to evaluate and respond to the feelings of others. This includes a person's principles, convictions, personal interests, and abilities. This is also linked to understanding the power of feelings, nonverbal communication, and behaviour that causes feelings in us and others
- 2. Self-management: Self-administration entails recognizing, making do with, caring for, and directing our behaviour in our immediate surroundings. Self-Regulation is another name for it. This comprises selecting the appropriate profound reaction as well as the

- response's unity. This is linked to other people's mindsets and significant indications.
- 3. Social awareness: Social awareness is the ability to recognize and value the perspectives of others and entire groups. It is the ability to recognize nonverbal communication, looks, and even attitude in order to respond appropriately. **Individuals** who practice social mindfulness are at ease with the social structures and cultures that surround them. Gatherings or networks address specific concerns. social and mindfulness aims to address those difficulties through an individual's thoughts and feelings about their situation.
- **4. Social management :** The executives' social relationship is knowing the organization's subtleties about its image, items, or administrations, and the organization lets the organization to manage its presence on the site with the appropriate data using consistent measures and people's intercession. Social administration is sometimes known as relationship management. Managing connections necessitates communication direct and skilled compromise. It's the relationships you form with others that matter after a while.
- 5. Employee performance: Delegate execution refers to how well an organization's specialist carries out their tasks, commitments, and obligations. Agent execution implies a capable and powerful method for achieving the affiliation's objectives. This is a known individual-level variable that contributes mostly to the affiliation's day-to-day success. There are two types of laborer execution: in-work and extra-work execution. The abilities required to do movement-related tasks are known as work execution. Extra-work execution

identifies techniques that have a positive impact on the achievement of progressive goals.

6. Emotional Intelligence Benefits

Enhances group performance, Enhances leadership potential, Facilitates decision-making, Reduces work-related stress, Enhances personal happiness, Staff Turnover is Reduced.

7. Emotional Intelligence and Confidence

The development of enthusiasm and trust in representatives/laborers is attained through innovative management. This is only possible for pioneers with a great ability to appreciate individuals on a deeper According Bass (1990),level. to groundbreaking administration depicts what pioneers do when they help people reach their full potential and commitment. He went on to say that groundbreaking authority is responsive to the needs of devotees, that they are influencers, and that they are competing in their vision of the future. Individual idea, intellectual sentiment, moving inspiration, and exalted effect are the four 'I's' that pioneers use to instil excitement and faith in their workers, according to Bass and Avolio (1994). Individual thought entails recognising and responding to people's unique needs and capacities, providing a beneficial open door to the group, assigning, training, and providing formative feedback.

Scholarly excitement entails energising their subordinates' intellect and creativity. They raise concerns about current events the creative mind and excite imagination. Scholarly enthusiasm is thus a part of the most typical means of engaging people and thus boosting their energy and certainty. Transformational pioneers provide uplifting inspiration by outlining energizing possible results. They modify individual and hierarchical goals, then match the achievement of association goals, which is an appealing strategy for achieving individual goals. They use catchy phrases. Such inspiring statements inspire people to try new things and put in extra effort. Glorified impact refers to the cycle in which trailblazing pioneers express faith in the vision, praising its virtues, and demonstrating a sense of direction, tenacity, and trust in persons. As a result, energy and faith in subordinates are moved.

8. Emotional Intelligence and Motivation

Inspiration is an attempt understand why people behave the way they do. While there are many theories about inspiration, we're interested in it because it has to do with the ability to appreciate people on a deeper level and corporate Goleman execution. (2004)defines motivation as a desire to labour for reasons other than money or status, as well as a desire to pursue goals with vigour and consistency. According to him, inspiration and disposition have the greatest impact on any achievement, thus commanders should focus solely on those with low inspiration and bad viewpoints. To include, Goleman identified Key Signs of Inspiration.

- A strong desire to succeed
- Positive thinking, even in the face of failure
- Administrative authority.

Griffin and Moorhead (2007) corroborated Goleman's position when they stated that inspiration refers to a person's ability to remain hopeful and persevere in the face of setbacks, limitations, and disappointments. They discovered that those who are persuaded demonstrate near-home abilities such as completion drive, accountability, desire, and confidence.

9. Emotional Intelligence and Good Workplace (Stress Mitigation)

Workplace stress is an international phenomenon. Workers at all levels are under increased stress and vulnerability.

One of the primary sources of stress and tension is the workplace. Today's economic downturns, cutbacks, layoffs, and mergers have cost many workers their jobs. In any work environment, professionals are required to adhere to a current framework. These include policies, procedures, and office layouts. Work jitters, according to Sabo (2010), are another source of discouragement or summed up unease disrequest. Tension can lead to evasion, which can lead to disabled leave, work truancy, or leaving the workforce.

According to Familoni (2012), businesses of all sizes were equipped their offices to provide employees with a tranquil and sound environment. Sabo (2010) stated that supervisors may believe that it makes no difference how their representatives feel because they have the ability to comprehend people on a deeper level. However, when directors don't show enough concern for their employees' feelings (use caustic or obtuse language, demand proclamations of appreciation, put out insignificant coordinated effort, and so on), their employees perceive them as unfeeling, dictatorial. Workers are less likely to give their all for these directors and are less inspired to try their hand at higher levels of execution. A lack of ability to appreciate individuals on a deep level in the workplace not only hinders the chief's abilities, but it may also be a hallmark of and sound association's culture. M. Newman (2009) suggested seven genuinely wise measures that supervisors might make to help create a positive work environment. Connections, confidence, giggling, sympathy, imaginative play, and exercise are among them.

10. Emotional Intelligence and Leadership

Initiative requires the ability to understand people at their heart. The vast majority would identify appeal, reason, assurance, vision, mental fortitude, and other attributes of authority. In any case, many pioneers share a solitary attribute that, for all intents and purposes, distinguishes the best chiefs from the rest: their level of aptitude to understand people on a profound level. According to Johnson (2002), managers with extraordinary initiative traits more likely to have understanding of people. According to him, someone who is aware of his own sentiments is far more likely to be able to comprehend and understand feelings that impact other people's viewpoints and behaviors.

The ability to comprehend and deal with the sentiments of those around us can be used to define the ability to appreciate someone on a deeper level. This attribute gives people a variety of skills, such as the ability to manage connections, explore informal communities, and influence and move others. According to Goleman and **Boyzalzis** (2005), it has become important for extremely determinant progress in the current working environment, affecting efficiency, effectiveness, and group collaboration. They went on to identify five reasons why pioneers should improve their ability to comprehend people on a deeper level:

- Mindfulness pioneers who have the ability to understand people on a deep level are mindful and ready to perceive feelings as they arise in the context of an activity or circumstance. As a result, they are better able to resolve issues and deal with future complexities.
 - Deep management pioneers with a high capacity to comprehend others on a deeper level can control themselves and stay in command; they are unlikely to make rash decisions.
 - Effective correspondence People who have the ability to deeply understand others also have the ability

- to communicate effectively. They clearly know how to pass the course and what to say to stir and spur others.
- Compassion pioneers who have the ability to deeply understand anyone are acutely aware of others' sentiments. They can empathise with others by imagining the worker's point of view and providing helpful feedback. If the pioneer cannot relate to their representatives, he will struggle to gain respect or loyalty.
- Compromise in the workplace, there is always the risk of confrontations that can detract from or disrupt effectiveness and efficiency. Pioneers who can respect people on a deeper level are ready to deal with conflicts and set goals. Pioneers can use their capacity to appreciate people on a deeper level to foster a more compelling work environment, which is related to the above abilities

4. Conceptual Model

Self-awareness, self-management, social awareness, and social administration all work together to develop the ability to comprehend people on a deeper level and, as a result, impact the outcomes of workers in the organization.

5. Objective of the study

- ➤ To understand the level of performance of the managers and employees.
- ➤ To understand the level of emotional intelligence of the managers and employees.
- To study the impact of emotional intelligence on the level of performance and their ability to take higher level jobs in the organization.

6. Research Methodology

This section discusses the procedure used to direct the current examination. It is in charge of the examination setup, instrument development philosophy, testing plan, data collection, and data analysis techniques. The target population in this paper includes 5 educational administrations of Maharashtra. The data collection for the research was undertaken from both primary and secondary sources.

- **6.1 The Study Design:** Survey has been utilized for information assortment.
- **6.2 The Sample Design:** The Study of the 200 employees working in the educational institutes, affiliated colleges to Public University, (Under Graduate and Postgraduate), Private University, Pune, and Maharashtra.
 - **6.2.1 Population:** Population was to be the employees working in the educational institutes of Maharashtra.
 - **6.2.2 Sampling Element:** The sampling was the employees working in the educational administrations of Maharashtra.
 - **6.2.3 Sample size:** Test sizes were to be 200 employees working in the educational institutes/Universities of Maharashtra.
 - **6.2.4 Sampling Technique:** simple random sampling technique has been used

A **simple random sample** is a randomly selected subset of a population. In this sampling method, each member of the population has an exactly equal chance of being selected. This method is the most straightforward of all the probability sampling methods, since it only involves a single random selection and requires little advance knowledge about the population. Because it uses randomization, any research performed on this sample should have high internal and external validity. random sampling is used to make statistical inferences about a population. It helps

ensure high internal validity: randomization is the best method to reduce the impact of potential confounding variables. In addition, with a large enough sample size, a simple random sample has high external validity: it represents the characteristics of the larger population.

6.3. Tools for Data Collection:

(Batt, 2002), The data was gathered using Questionnaire study tool. This investigation was conducted using a structured survey and a self-developed instrument on a Likart scale. Primary data was collected by survey method using structured questionnaire on emotional intelligence and Secondary data collected from various journals, magazines, newspapers and websites like Human Resource Management International Digest, Human Capital, and HR.com. Sample was drawn from a population of employees working in the educational administrations of Maharashtra.

6.4. Tools for Data Analysis:

This questionnaire was pre-tested by the researcher by administrating it to a sample of 15 scholars to check its construct validity. The construct validity was tested using Cronbach's alpha test. The data was processed by applying descriptive statistics, and correlation. Descriptive statistics was applied understand the level of managers and employees performance and level of emotional intelligence among managers and employees.

6.5. Hypotheses

H1: There is significant relationship between emotional intelligence and performance.

H1a: There is significant relationship between intrapersonal and performance.

H1b: There is significant relationship between adaptability and performance.

7. Data Analysis

7.1 Descriptive statistics

	-								
Descriptive Statistics									
	N	Minimu m	Maxim um	Mean	Std. Deviation	Skewness		Kurtosis	
	Statistic	Statistic	Statistic	Statistic	Statistic	Statistic	Std. Error	Statistic	Std. Error
emotional intelligence	200	1.40	4.80	3.5990	.87523	646	.172	864	.342
interpersonal	200	1.60	4.60	3.4650	.71536	069	.172	900	.342
adaptability	200	1.00	4.80	2.7090	.72286	.938	.172	.848	.342
Performance	200	1.40	5.00	3.4530	.65937	079	.172	335	.342
Valid N (listwise)	200								

Table: 1 Descriptive table

Table 1 shows that the differences between the Emotional Intelligence, Interpersonal, Adaptability and Performance of Employee of Maharashtra statistical significant for our study. The mean value of these variables is Approximately 3. So we can say that our selected variables are statistically significant for our Study.

Reliability of the data

Reliability not entirely set in stone by acquiring the extent of precise variety in a scale, which should be possible by deciding the relationship between the scores got from

Table: 2 Value of Questionnaire

	Cronbach's Alpha	N of Items		
Reliabilit y value	.875	20		

various organizations of the scale. Consequently, on the off chance that the relationship in dependability investigation is high, the scale yields steady outcomes and is in this way solid.

Findings connected with segment attributes of representatives and business information:

Table: 2 Demographic Survey of respondents

	Sub group	Frequency	Percent
Age	18-30	49	24.5
	30-40	64	32.0
	40-50	58	29.0
	50-60	29	14.5
Qualification	Graduate	62	31.0
	Post-Graduate	92	46.0
	Professional Qualification	29	14.5
	Other Certificate	17	8.5
Specialization of employee	Accounting	45	15.0
	Engineer	53	17.6
	Management	62	20.6
	others	40	13.3
Year of experience	5 year to below	38	12.6
	From 6 to 10 years	15	5.0
	From 11 to 15	26	8.6
	Above 15	121	40.2

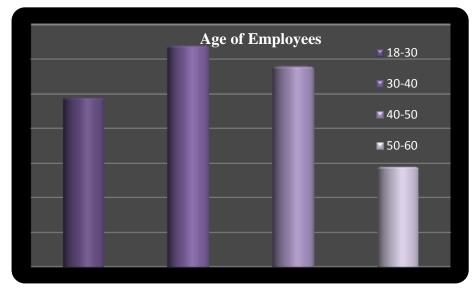


Figure: 1 sample of distribution according to the age

(24.5%) of the respondents have places with the age gathering of 18-30 years. (32%) of the respondents have places with the age gathering of 30-40 years. (29%) of the respondents have places with the age gathering of 40-50 years. (14.5%) of the respondents have a place with the age gathering of 50-60 years are associated with

this review.. 30-40 age group is enough portrayed with adequate data and mastery, showing the presence of a serious level of believability among the respondents, who then, at that point, satisfactorily answer the review and help in supporting organization's assessment hypotheses.



Figure: 2 sample distribution according to the Qualifications

Regarding educational status, the strength (approximate 3%) of the respondents has graduated. 46% of the respondent has studied up to Post graduate. as indicated by

their ability to respond tentatively to the survey's articulations, which recasts the validity of quantifiable assessment. 14.5% of respondents has Professional Degree.

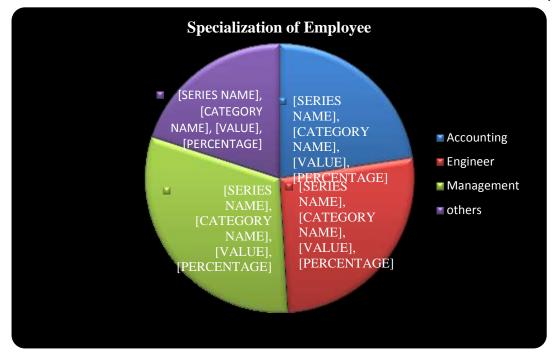


Figure: 3 Sample distributions according to the Specialization

23% of respondents are from accounting specialization. 26% of total sample are from Engineer specialization. 31% of respondents are from Management department. As indicated, the vast majority

of respondents possess a reasonable level of specialization that enables them to respond appropriately to the concentrate, casting doubt on the validity of this device.

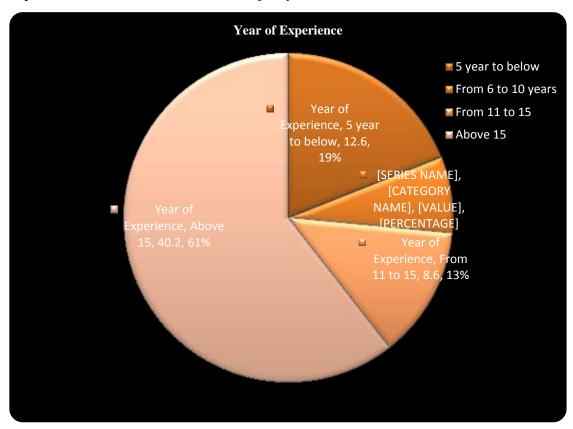


Figure: 4 Sample distributions according to the Specialization

The figure demonstrates that the years of experience up to five years added up to (19

percent), while the percentage of years of experience from six to ten years added up to (7percent). The respondents with years of involvement ranging from (11-15) added up to 13 percent, while those with more than 15 years added up to (61 percent). And this

implies that most of respondents have adequate experience to finish the review, which expands the instrument's validity.

Table: 3 Correlation Matrix

			Correlations			
			Emotional Intelligence	Intrapersonal	Adaptability	Performa nce
Spearm an's rho	Emotional Intelligence	Correlation Coefficient	1 1 000 142		.071	.119
		Sig. (2-tailed)		.045	.321	.092
		N	200	200	200	200
	Intrapersonal	Correlation Coefficient	.142*	1.000	.086	.040
		Sig. (2-tailed)	.045		.226	.571
		N	200	200	200	200
	Adaptability	Correlation Coefficient	.071	.086	1.000	.071
		Sig. (2-tailed)	.321	.226		.318
		N	200	200	200	200
	Performance	Correlation Coefficient		.040	.071	1.000
		Sig. (2-tailed)	.092	.571	.318	
		N	200	200	200	200

As per the above table we can say that there is weak relationship between the Emotional Emotional Intelligence and Inter personal

7. Result & Discussion

As we conclude that in this study we examined that the managers and employees show lower level of performance in the educational administrations. The educational administrations have to take measures to upgrade their technical and soft skills to enhance their performance on the job. The managers show lower level of emotional intelligence in key areas of education. The educational administration has to arrange for a training program on

with (r=.142) and the Adaptability and Performance with (r=.071).

Intelligence and performance of Employee of Maharashtra. with (r=.119) as well as

how to develop emotional intelligence and apply it on the job for higher managerial skills. The employees show a lower level of emotional intelligence on the job, which would have greater impact on the performance on job; the employees are to be enlightened about the importance of emotional intelligence for higher performance on the job.

8. Conclusion

The capacity to appreciate anyone on a profound level, as a significant area of human conduct needs a ton of examination in non-industrial the nations Maharashtra . As it straightforwardly impact the representative's conduct working in any association, the dynamic power and the capacities connected with handle the possibility circumstances, which might emerge out of blues. There is likewise need to complete examination in regards to characteristic and outward factors which affect the worker conduct and the capacity to understand individuals on a profound level of the representatives. Area wise exploration may likewise be completed to see the capacity to understand individuals at their core level of representatives in various areas of the country, to cause country to flourish by having business resources within the country. Then again, further investigations regarding effect of the ability to appreciate anyone at their core on correspondence viability by association factors, are expected in this field particularly in the Iran whether it's assembling industry administration or industry.

This study looks into the link between the ability to comprehend people on a deeper level, close to home work, seeing authoritative aid, and job effectiveness.

The following four points are the main research finishes of this article. First and foremost, there is no significant relationship between the control and dependent variables. Control parameters such as age, orientation, compensation, working years, and work execution have no significant relationship. Second, there is a strong correlation between administration officials' ability to comprehend people on a deep level and task execution. The results show that those customer service professionals who are good at suppressing their negative emotions can benefit from the overall climate. Feel the force of good and vertically, willing to continue learning, demonstrate versatility in work, and have the opportunity to express positive feelings when overcoming hardships and challenges, as well as improve job execution. Third, when it comes to the mediator aspects of profound work, close-to-home work acts as a bridge between the ability to appreciate people on a deeper level and work execution. Close to home work partially covers how representatives behave at work. While having outstanding profound work, your capacity to understand people at their core isn't at the same level. When you're high, you'll also have great job execution. Fourth, the perception of authoritative assistance plays a significant role in the link between the ability to deeply comprehend people and close-to-home work. According to the social trade hypothesis, when workers believe they are treated fairly by the organization, they will behave in ways that benefit the organization in return. Workers will be aware of others' expectations and mission to focus on the association's advantages and assist the association in achieving hierarchical objectives, forming a mental agreement or close to home responsibility among representatives and the association, which further develops workers' personal work execution level.

9. References

- 1. Alarape, A.I. & Akinlabi F.M. (2000). "Influence of perceived organizational support and discretionary treatment on work attitude industrial workers". of Journal African for the Psychological Study of Social Issues, 5(1): 23-36
- 2. Allen, N. & Meyer, J. (1990). "The measurement and antecedents of affective, continuance, and normative commitment to the

- Organization" Journal of Occupational Psychology, 63: 1-18
- 3. Allen, N. J., & Meyer, J. P. (1996). "Affective, continuance, and normative commitment to the organization: An examination of construct validity" Journal of Vocational Behavior, 49: 252–276
- 4. Allen, N.J., & Meyer, J.P. (1997). Commitment in the workplace: Theory, Research, and Application, Ontario, University of Western Ontario.
- 5. Amelang, M. & Steinmayr R. (2006). "Is there a validity increment for tests of emotional intelligence in explaining the variance of performance criteria?" Intelligence, 34: 459- 468
- Bergman, M. E., Donovan, M. A., Drasgow, F., Overton, R. C., & Henning, J. B. (2008) Test of Motowidlo et al.'s (1997) Theory of Individual Differences in Task and Contextual Performance Human Performance, 21(3), 227-253.
- 7. Borteyrou, X., Truchot, D., &Rascle, N. (2014). Development and validation of the Work Stressor Inventory for Nurses in Oncology: preliminary findings. Journal of Advanced Nursing, 70(2), 443-453.
- 8. Brotheridge, C. M., & Lee, R. T. (2003). Development and validation of the Emotional Labour Scale Journal of Occupational Organizational Psychology, 76(3), 365-379
- 9. Cano, C. R., &Sams, D. (2009). The importance of an internal marketing orientation in social services International Journal of Nonprofit Voluntary Sector Marketing, 14(3), 285-295
- Dawda, D., & Hart, S. D. (2000).
 Assessing emotional intelligence:
 Reliability and validity of the Bar-

- On Emotional Quotient Inventory (EQ-I) in university students. Personality Individual Differences, 28(4), 797-812.
- 11. Dawda, D., & Hart, S. D. (2000). Assessing emotional intelligence: reliability and validity of the Bar-On Emotional Quotient Inventory (EQi) in university students 28(4), 0-812
- 12. Diefendorff, J. M., &Gosserand, R. H. (2003a). Understanding the emotional labor process: a control theory perspective Journal of Organizational Behavior, 24(8), 945-959
- 13. Diefendorff, J. M., &Gosserand, R. H. (2003b). Understanding the emotional labor process: a control theory perspective Journal of Organizational Behavior, 24(8), 945-959
- 14. Mayer, J. D., Salovey, P. Caruso, D.
 (2007). Models of Emotional Intelligence in R. Slernberg (ed).
 Handbook of Intelligence.
 Cambridge University Press.
 London
- 15. Neisser U, Boodoo G, Bouchard TJ, Boykin AW, Brody N, et al. (1996). Intelligence: knowns and unknowns. Am. Psychol. 51:77–101
- 16. Richard, T. (2009). Measuring Organizational Perfomance: Towards Methodological Best Practice. Journal of Management. Vol. 5. No. 1. Pp.86.
- 17. Sackett PR, Zedeck S, Fogli L. (1988). Relations between measures of typical and maximum job performance. J. Appl. Psychol. 73:482–86.
- 18. Schmidt FL, Hunter JE. The validity and utility of selection methods in personnel psychology: practical and theoretical implications of 85 years of research findings. Psychol. Bull. 124:262–74

- Shaffer, R.D. and Shaffer, M. (2005). Emotional Intelligence, Abilities, Personality and workplace Performance. Academy of Management Best Conference Paper. H.R.: M.I, 1-6.
- Singh, S. K. G. (2009). A Study on Employee Participation in Decision Making. Vintary E-Journal. Vol. 5. No. 1, Pp 20- 38.
- 21. Spangler, W. D., and House, R.J (1991). Presidential Effectiveness and the Leadership Motive Profile. Journal of Personality and Social Psychology. 60, 439-445.
- 22. Stemberg, R. J. (1999). Review of D. Goleman: Working with Emotional Intelligence, Personal Psychology., 52, 780-783.
- 23. Wechsler D.(1958). The Measurement and Appraisal of Adult Intelligence. Baltimore, MD: Williams & Wilkins. 4th ed.
- 24. Yalokwu, P.O. (2006). Fundamentals of Management. Lagos: Ikorodu Press.
- 25. du, j., & fan, x. (2011). Research on the psychological interaction process of group consumers in service failure Journal of Management Sciences in China(12), 64-74.